Измењено: 2024-09-16 08:39:01

Development of an integrated model for open-pit-mine discontinuous haulage system optimization

Miodrag Čelebić, Dragoljub Bajić, Sanja Bajić, Mirjana Banković, Duško Torbica, Aleksej Milošević, Dejan Stevanović



Дигитални репозиторијум Рударско-геолошког факултета Универзитета у Београду

[ДР РГФ]

Development of an integrated model for open-pit-mine discontinuous haulage system optimization | Miodrag Čelebić, Dragoljub Bajić, Sanja Bajić, Mirjana Banković, Duško Torbica, Aleksej Milošević, Dejan Stevanović | Sustainability | 2024 |

10.3390/su16083156

http://dr.rgf.bg.ac.rs/s/repo/item/0008751

Дигитални репозиторијум Рударско-геолошког факултета Универзитета у Београду омогућава приступ издањима Факултета и радовима запослених доступним у слободном приступу. - Претрага репозиторијума доступна је на www.dr.rgf.bg.ac.rs

The Digital repository of The University of Belgrade Faculty of Mining and Geology archives faculty publications available in open access, as well as the employees' publications. - The Repository is available at: www.dr.rgf.bg.ac.rs



MDPI

Article

Development of an Integrated Model for Open-Pit-Mine Discontinuous Haulage System Optimization

Miodrag Čelebić ¹, Dragoljub Bajić ^{1,2,*}, Sanja Bajić ², Mirjana Banković ², Duško Torbica ¹, Aleksej Milošević ¹ and Dejan Stevanović ²

- Faculty of Mining, University of Banja Luka, 79000 Prijedor, Republic of Srpska, Bosnia and Herzegovina; miodrag.celebic@rf.unibl.org (M.Č.); dusko.torbica@rf.unibl.org (D.T.); aleksej.milosevic@rf.unibl.org (A.M.)
- Faculty of Mining and Geology, University of Belgrade, 11000 Belgrade, Serbia; sanja.bajic@rgf.bg.ac.rs (S.B.); mirjana.bankovic@rgf.bg.ac.rs (M.B.); dejan.stevanovic@rgf.bg.ac.rs (D.S.)
- * Correspondence: dragoljub.bajic@rgf.bg.ac.rs; Tel.: +38-164-668-4388

Abstract: The selection of the optimal equipment for discontinuous haulage systems is one of the most important decisions that need to be made when an open-pit mine is designed. There are a number of influencing factors, including natural (geological and environmental), technical, economic, and social. Some of them can be expressed numerically, in certain units of measure, while others are descriptive and can be stated by linguistic variables depending on the circumstances of the project. These factors are characterized by a high level of uncertainty, associated with both exploration and mining operations. The experience, knowledge, and expert judgment of engineers and specialists are of key importance for the management of mining processes, consistent with the issues stemming from the dynamic expansion of open-pit mines in space over time. This paper proposes an integrated model that translates all the criteria that affect the selection of the optimal solution into linguistic variables. By employing the multiple-criteria decision-making method and combining it with fuzzy logic, we developed an algorithm that addresses all the above-mentioned uncertainties inherent in various mining processes where the experience of experts forms the basis. The fuzzy analytic hierarchy process is used in order to deal with trending decision problems, such as mining equipment and management system selection. The entire algorithm was applied to a real case study—the Ugljevik East 1 open-pit mine.

Keywords: equipment selection; mine mechanization; expert judgment; linguistic variables; MCDM; FAHP



Citation: Čelebić, M.; Bajić, D.; Bajić, S.; Banković, M.; Torbica, D.; Milošević, A.; Stevanović, D. Development of an Integrated Model for Open-Pit-Mine Discontinuous Haulage System Optimization.

Sustainability 2024, 16, 3156.

https://doi.org/10.3390/su16083156

Academic Editors: Alessandro Cavallo and Micol Bussolesi

Received: 9 March 2024 Revised: 6 April 2024 Accepted: 7 April 2024 Published: 10 April 2024



Copyright: © 2024 by the authors. Licensee MDPI, Basel, Switzerland. This article is an open access article distributed under the terms and conditions of the Creative Commons Attribution (CC BY) license (https://creativecommons.org/licenses/by/4.0/).

1. Introduction

Mining is one of the base industries and in many countries, a key sector of the economy [1,2]. The excavation and haulage systems of open-pit mines deliver millions of tons of useful material but also generate tens of billions of tons of waste rock per annum globally [3]. This amount of material is accompanied by many problems [4], ranging from geological to geopolitical. In recent times, the focus has been on environmental issues, including transition to clean energy aimed at implementing renewable energy technologies [5] and defining stringent carbon dioxide emission restrictions. This topic has been addressed in terms of both coals [6] and metallic ores [7,8].

Optimization of the entire system can determine whether a mining project is profitable or not. Each stage of the process needs to be optimized (open-pit limits [9], the mining method [10,11], the haulage system [12–14], the transportation equipment [15,16], the drilling and blasting pattern [17], etc.).

The excavation of material from open-pit mines is accomplished by continuous or discontinuous equipment, or a combination of the two. The type of equipment depends on a large number of factors [18]. A discontinuous system largely relies on an excavator and a number of dump trucks that haul the material [19]. Because of high capacities, excellent

flexibility, and relatively low operating and capital costs, excavators and dump trucks represent the most widely used load-and-haul method in open-pit mines [20]. Considerable attention has been paid to the factors that affect excavator performance [21], especially during the bucket cycle [22,23]. The most commonly used excavators are hydraulic and electrical rope shovels [24] because of their compactness and a broad range of capacities and possible bench heights. Another type of excavator that is often used is the dragline [25,26], especially for surface coal mining [27–29]. A special feature of this excavator is that it can operate independently (and transfer material) or work in tandem with dumpers that haul the material.

One of the leading challenges of mining system optimization (including optimization of the loading and haulage system) is the inability to consider criteria that cannot be expressed numerically. It might be easier to use natural language and express the criteria in linguistic variables, but their interaction needs to be determined. In jointly assessing criteria that can and cannot be expressed numerically, the most convenient approach is to apply multicriteria decision-making in combination with fuzzy logic.

Multicriteria decision-making methods take into account facts that are often ambiguous and imprecise and with uncertainty factors, to which the response has been (in mining, among other areas) to introduce fuzzy multicriteria decision-making (fuzzy MCDM).

An ever-present problem in mining practice is the optimization of the excavator—truck system, which requires proper excavator and truck selection for existing mining conditions [12,30]. In addition, optimization may focus on the selection of the truck type and number for a given type of excavator or on the performance of multiple excavators and several types of dump trucks [31]. The number of required bucket cycles is an important factor when choosing a truck. According to research, the optimal number is 3–6 bucket cycles [32]. The relationship between the capacities of the excavator and dump truck is defined by a match factor [31], which needs to be within an appropriate range.

Dump truck optimization can be divided into several stages, the first of which would be the choice of dump truck model for the given operating conditions [33,34]. The choice of truck size directly affects the road width, and to a lesser extent the road length, because of different minimum turning radii. Next is the selection of the number of trucks [35] and their distribution [30], as well as optimal routing from the point of loading to the point of unloading [36,37]. Haulage systems can also be compared in terms of energy consumption so that aspect can be included in equipment selection as well [38].

The primary goal of equipment selection optimization is to achieve the required capacity, which equipment of certain size and characteristics will allow. Additional objectives include safety at work, environmental protection, and profitability [20]. Total costs are one of the important parameters that affect equipment selection given that the operating cost of load-and-haul systems amount to 60% of the overall expenses of an open-pit mine [39]. If the same production capacity can be achieved with different types of haulage systems, then optimization boils down to optimizing costs.

The selection of load-and-haul equipment has been largely based on experience-proven methods, especially if the mine already operates certain models of excavators and trucks. However, as new variants of equipment with improved features are developed, selection methods need to be perfected [40].

Taking into account the above-mentioned challenges associated with mining processes, the objective of the paper is to describe and establish methodologies that can be used to select and design the optimal haulage system for the complex geological, technological, economic, and environmental conditions typical of open-pit mines. Generally speaking, the paper comprises three parts: problem description and introductory comments, description of methodology, and application to a real case study. The starting point of the research was the assumption that fuzzy MCDA can be used effectively to optimize the selection of mining equipment, specifically the type of dump truck for an existing excavator.

2. Methodology

Chang and Deng [41,42] describe a fuzzy approach to solving problems of qualitative multicriteria analyses as applied to bid selection and choice of employee candidates using different criteria. Inspired by their research, an algorithm was developed to address complex mining problems, such as the design of optimal machinery and excavator–truck systems. In general, the algorithm comprises three phases.

The first phase is the evaluation of conditions that will lead to adequate deployment of the type of equipment—dump trucks (options) for transportation management—and an analysis of effectiveness. The second phase includes the identification and detailed analysis of the factors that affect the selection of the optimal type of dump truck for a given excavator—truck system. The following factors were deemed to be universal: deposit and working area conditions, capital cost, operating cost, organizational complexity, and road infrastructure. The third phase evaluates the criteria and alternatives by fuzzy optimization and makes the final decision about the optimal type of dump truck for the excavator—truck system. In order to facilitate complex mathematical calculations associated with the determination of the optimal solution and the sensitivity analysis, an application specially developed for that purpose, FUZZY-GWCS® [43,44], was used in the third phase. Mathematical optimization calculations were based on the fuzzy-AHP extent analysis, namely the fuzzy analytic hierarchy process presented by Chang [41]. The mathematical optimization and decision—making procedures are described below according to the algorithm shown in Figure 1.

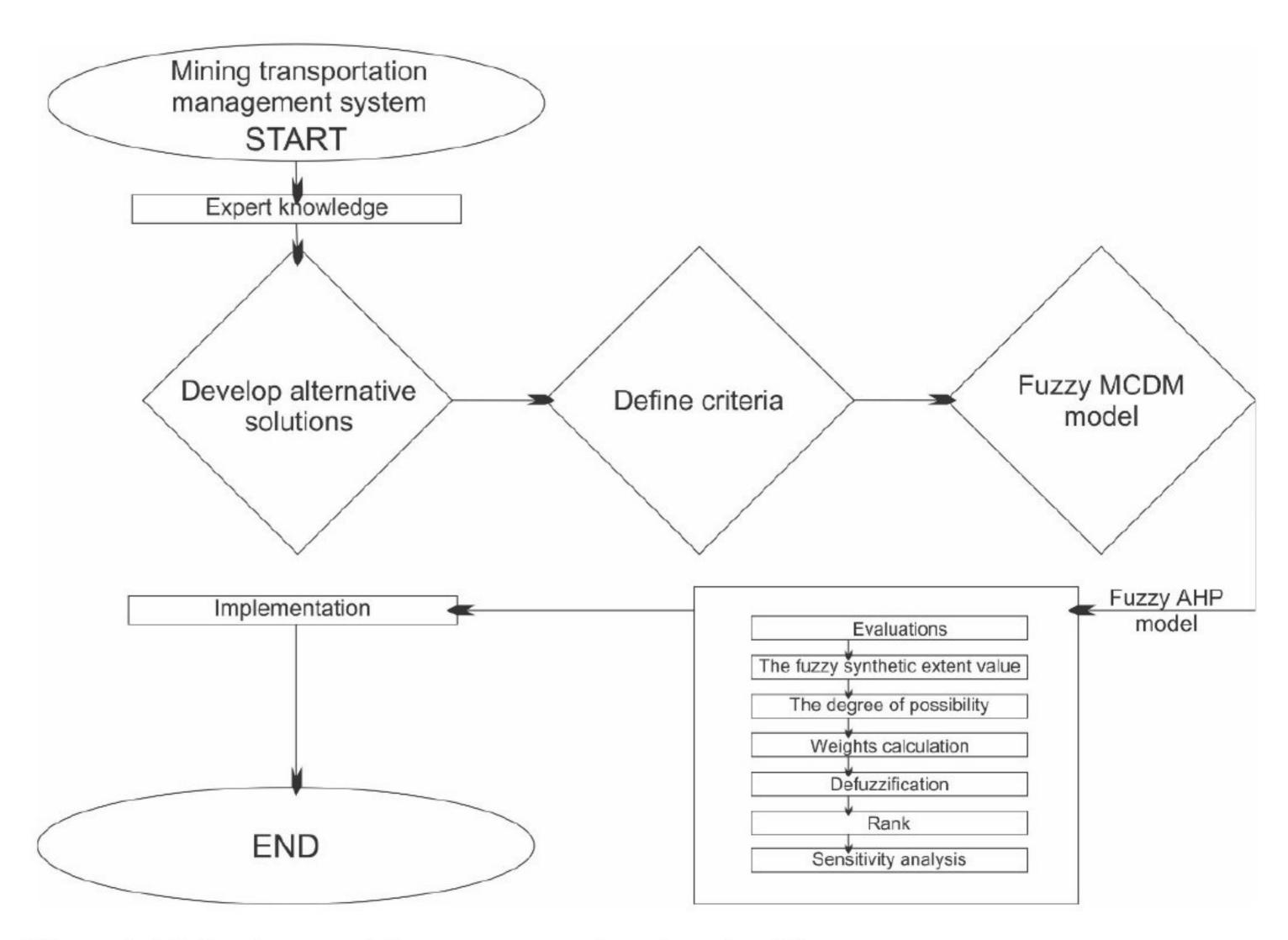


Figure 1. Mining transportation management system algorithm.

Experts face diverse problems in surface mining investigations, both geological and those associated with the management of different operations and processes. Successful development and design of alternative solutions require a large amount of knowledge in multiple areas of expertise, such as geology, hydrogeology/dewatering, rock mechanics, construction of drains, mining methods, transportation systems, machinery, and management processes in mining. As such, experts conduct various types of analyses of the factors inherent in open-pit mining in order to fully define their characteristics. A quality analysis of all these factors directly influences the efficiency of designing a mining transportation management system.

After expert judgments are analyzed, alternative solutions are generated and the criteria that govern the selection of the optimal solution are identified.

The process continues with the creation of a fuzzy MCDM model (i.e., a fuzzy-AHP model). This is a long process with several steps and mathematical procedures, which are repeated as required by the set hierarchy. Matrices are created and the criteria evaluated against each other and also relative to the alternative solutions. A scale of relative importance [45], or the so-called fuzzified scale [41,42,46], is used for this purpose, where there is a connection between numerical values of triangular fuzzy numbers and linguistic variables. Each element of the matrix is evaluated to formulate a question for the expert who is studying the problem, namely, "Is one criterion more important than another in a pairwise comparison and, if so, to what extent?"

The next step is determining the fuzzy synthetic degree value as follows. Let $X = \{x_1, x_2, ..., x_n\}$ be the analyzed set and $G = \{g_1, g_2, ..., g_n\}$ the target set. An extent analysis is conducted for all the elements of set X and each element of set G [47]. This results in M extent analysis values for each element of set X as follows:

$$M_{g_i}^{1}, M_{g_i}^{2}, \ldots, M_{g_i}^{m}, i = 1, 2, \ldots, n$$

where all of $M_{g_i}^{\ j}$, $j=1,2,\ldots,m$ are triangular fuzzy numbers.

Let $M_{g_i}^{1}$, $M_{g_i}^{2}$, ..., $M_{g_i}^{m}$ signify the extent analyses of the elements of those sets for m. In this case, the fuzzy synthetic degree values (for i elements) are calculated as follows (Equation (1)):

$$S_i = \sum_{j=1}^m M_{g_i}{}^j \otimes \left[\sum_{i=1}^n \sum_{j=1}^m M_{g_i}{}^j \right]^{-1}, \tag{1}$$

Otherwise, if triangular fuzzy numbers of the form M = (l, s, d) are considered, then the following is applied (Equations (2)–(5)):

$$(M_1 = (l_1, s_1, d_1), M_2 = (l_2, s_2, d_2) \dots)$$
: (2)

$$\sum_{i=1}^{m} M_{g_i}^j = \left(\sum_{i=1}^{m} l_j, \sum_{i=1}^{m} s_j, \sum_{i=1}^{m} d_i\right)$$
 (3)

$$\sum_{i=1}^{n} \sum_{j=1}^{m} M_{g_i}^{j} = \left(\sum_{i=1}^{n} l_i, \sum_{i=1}^{n} s_i, \sum_{i=1}^{n} d_i \right), \tag{4}$$

where $M_{g_i}{}^{j} (j = 1, 2, ... n)$

$$\left[\sum_{i=1}^{n} \sum_{j=1}^{m} M_{g_i}^{j}\right]^{-1} = \left(\frac{1}{\sum_{i=1}^{n} d_j}, \frac{1}{\sum_{i=1}^{n} s_j}, \frac{1}{\sum_{i=1}^{n} l_j}\right)$$
(5)

Ultimately, the fuzzy synthetic degree value is expressed as follows (Equation (6)):

$$S_{i} = \left(\sum_{j=1}^{m} l_{j}, \sum_{j=1}^{m} s_{j}, \sum_{j=1}^{m} d_{j}\right) \otimes \left(\frac{1}{\sum_{i=1}^{n} d_{j}}, \frac{1}{\sum_{i=1}^{n} s_{j}}, \frac{1}{\sum_{i=1}^{n} l_{j}}\right)$$
(6)

The next step is to determine the degree of possibility. The first task of the fuzzy-AHP process is to decide on the relative importance of each pair of factors in the same hierarchy.

A fuzzy matrix $A = (a_{ij})_{n \times m}$ is created using triangular fuzzy numbers and making a pairwise comparison (of elements), where $a_{ij} = (l_{ij}, s_{ij}, d_{ij})$. This satisfies the following condition (Equation (7)):

$$l_{ij} = \frac{1}{l_{ji}}, s_{ij} = \frac{1}{s_{ji}}, d_{ij} = \frac{1}{d_{ji}}$$
 (7)

The final step of the FAHP analysis is determining the weight priority vector of each criterion. This requires consideration of the fuzzy number comparison principles, or a "min" and "max" strategy operation. Based on the above, the degree of possibility of two

Sustainability **2024**, 16, 3156 5 of 16

fuzzy numbers is determined by applying the principle of fuzzy number comparison, as described below.

If two triangular fuzzy numbers, $M_1 \ge M_2$, are compared, then the degree of possibility can be described as follows (Equation (8)):

$$V(M_1 \ge M_2) = \sup_{x \ge y} [\min(\mu_{M_1}(x), \mu_{M_2}(y))]$$
 (8)

where if there are (x,y) pairs, such that $x \ge y$ and $\mu_{M_1}(x) = \mu_{M_2}(y) = 1$, then $V(M_1 \ge M_2) = 1$. Given that M_1 and M_2 are convex triangular fuzzy numbers, the following can be applied (Equations (9) and (10)):

$$V(M_1 \ge M_2) = 1 \ if \ s_1 \ge s_2 \tag{9}$$

$$V(M_2 \ge M_1) = 1 = hgt(M_1 \cap M_2) = \mu_{M_1}(c) \tag{10}$$

where *c* is the ordinate of the highest intersection point *C* between the membership functions μ_{M_1} and μ_{M_2} (Figure 2).

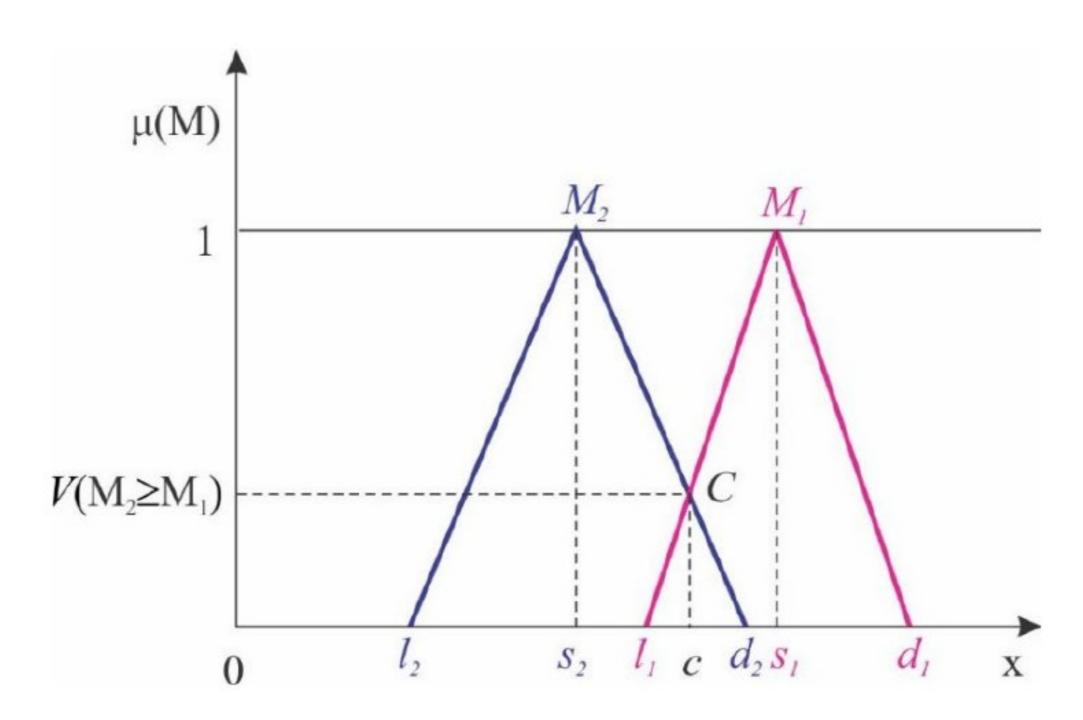


Figure 2. Triangular fuzzy numbers.

Finally, the degree of possibility for the triangular fuzzy numbers $M_1 = (l_1, s_1, d_1)$ and $M_2 = (l_2, s_2, d_2)$ can equally be expressed as follows (Equation (11), point *C*):

$$V(M_2 \ge M_1) = hgt(M_1 \cap M_2) = d_{M_2}(c) = \begin{cases} 1, & \text{if } s_2 \ge s_1 \\ 0, & \text{if } l_1 \ge d_2 \\ \frac{l_1 - d_2}{(s_2 - d_2) - (s_1 - l_1)}, & \text{otherwise} \end{cases}$$
(11)

Both values, $V(M_1 \ge M_2)$ and $V(M_2 \ge M_1)$, are needed to compare triangular fuzzy numbers M_1 and M_2 .

The degree of possibility for a convex triangular fuzzy number to be greater than k of convex fuzzy number M_i , where i = 1, 2, ..., k, can be defined as follows (Equation (12)):

$$V(M \ge M_1, M_2, \dots M_k) = V[(M \ge M_1) \land (M \ge M_2) \land \dots \land (M \ge M_k)] = minV(M \ge M_i)$$
(12)

The above leads to the following (Equation (13)):

$$c'(A_i) = minV(S_i \ge S_k), k = 1, 2, ..., n; k \ne i$$
 (13)

The next step is to define the weight priority vector, as follows (Equation (14)):

$$W' = (c'(A_1), c'(A_2), \dots, c'(A_n)^T) \text{ where } A_i (i = 1, 2, \dots n)$$
(14)

Following normalization, the normalized weight priority vector is as follows (Equation (15)):

 $W = \left(c(A_1), c(A_2), \dots, c(A_n)^T\right) \tag{15}$

where W is a defuzzified, conventional non-fuzzy number.

As mentioned at the beginning, these mathematical operations are undertaken to compare the criteria to each other, as well as compare the alternatives separately for each criterion. This results in matrices and weight priority vectors.

The final weights of the alternatives are calculated at the end of the mathematical optimization operations. They are derived by additive aggregation, namely by multiplying the weight priority vectors from the criteria matrix by the weight priority vectors calculated in the evaluation of the alternatives relative to all the criteria. The alternative with the highest value of the weight priority vector is the best choice.

On the other hand, a sensitivity analysis can be undertaken by introducing the optimization index λ and calculating the total integral values—I—which results in the weights of the alternatives that reflect the risk assessment of the expert as follows (Equation (16)) [48,49]:

$$I = \frac{(d\lambda + s + (1 - \lambda)l)}{2}, \quad \lambda \in [0, 1]$$

$$(16)$$

In the above equation, l, s, and d stand for triangular fuzzy number parameters (Figure 2). For the optimization index, a greater value is indicative of a higher degree of optimism. The scientists mentioned in the paper generally take the following values: 0 for pessimistic, 0–5 for moderate, and 1 for optimistic.

Experts ultimately sublimate the entire algorithm-based analysis and produce a multiyear mining transportation management system plan. If implemented successfully, ore mining and other mine management processes are systematized and simplified.

3. Case Study

The study area for the proposed algorithm was the open-pit mine Ugljevik East 1, located in the northeastern part of Bosnia and Herzegovina (Figure 3). Coal is mined at Ugljevik East 1 for the thermal power plant (TPP) Ugljevik.

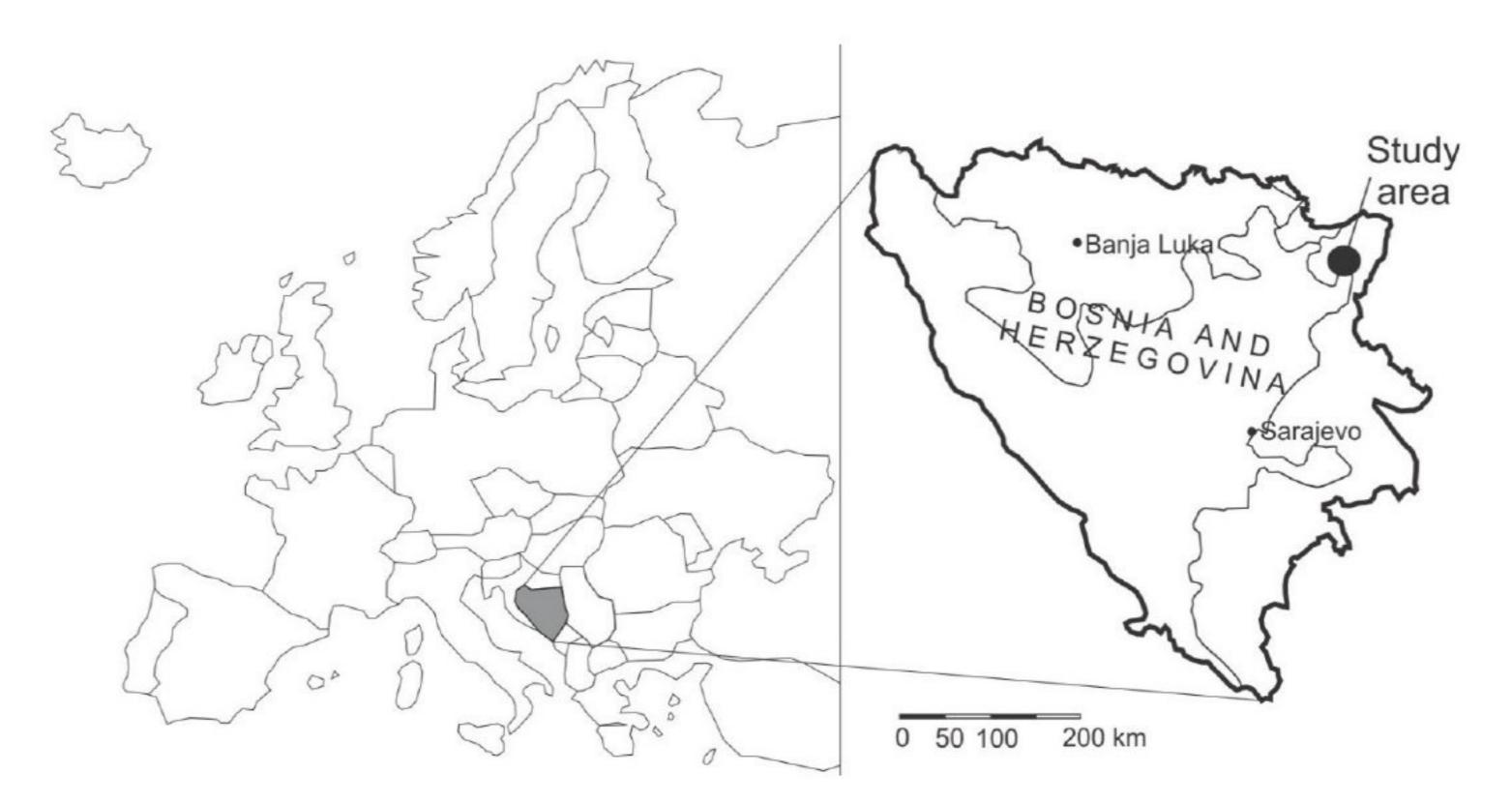


Figure 3. Geographical map of the study area.

In terms of genesis and sedimentation, the Ugljevik East 1 coal deposit falls within the central part of the Ugljevik coal-bearing zone. According to the lithology (Figure 4), paleontology, and superposition, the geologic framework of the area comprises Paleocene–Eocene deposits, a complex of freshwater coal-bearing sediments, and Tortonian marine

Sustainability **2024**, 16, 3156 7 of 16

deposits. Ugljevik East 1 is a continuous extension of the Ugljevik coal-bearing formation toward the east. In its southern part, the spread of the productive part of the formation was discontinued by tectonic activity, which resulted in uplifting and exposed this part of the formation to erosion. Coal is found in three to five seams, whose structure is highly complex. The seams trend north–northeast at an angle of about 20° (or more in the northern district). The coal at Ugljevik East 1 is of the brown (lignite) type. The thickness of the main coal seam is mostly 15 to 20 m but can be up to 38.8 m in some places.

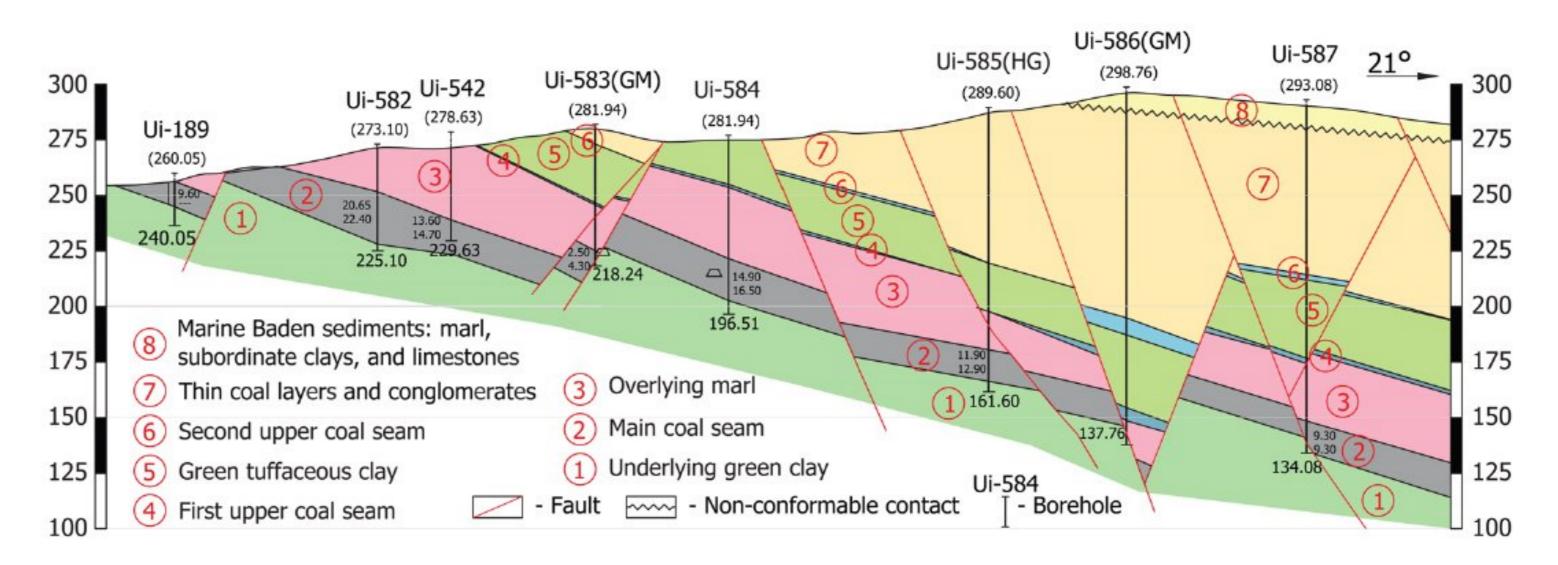


Figure 4. General geological cross-section of the Ugljevik East 1 deposit.

The production capacity (1.8×10^6 t/year) and identified coal reserves can support mining over the next 20 years. Apart from the coal, some 23×10^6 tons of waste is excavated at Ugljevik East 1. The production system at the mine comprises the following:

- 1. Excavation, haulage, crushing, and deposition of the coal at the TPP;
- Excavation, haulage, and disposal of the waste rock.

The entire coal-mining process also includes transportation by a system of belt conveyors to the TPP, as shown in Figure 5. The coal is mined by three excavators, two Komatsu PC 1250SP and one Liebherr R974B. The dump trucks are Belaz (Žodzina, Belarus) of 90 t payload capacity.

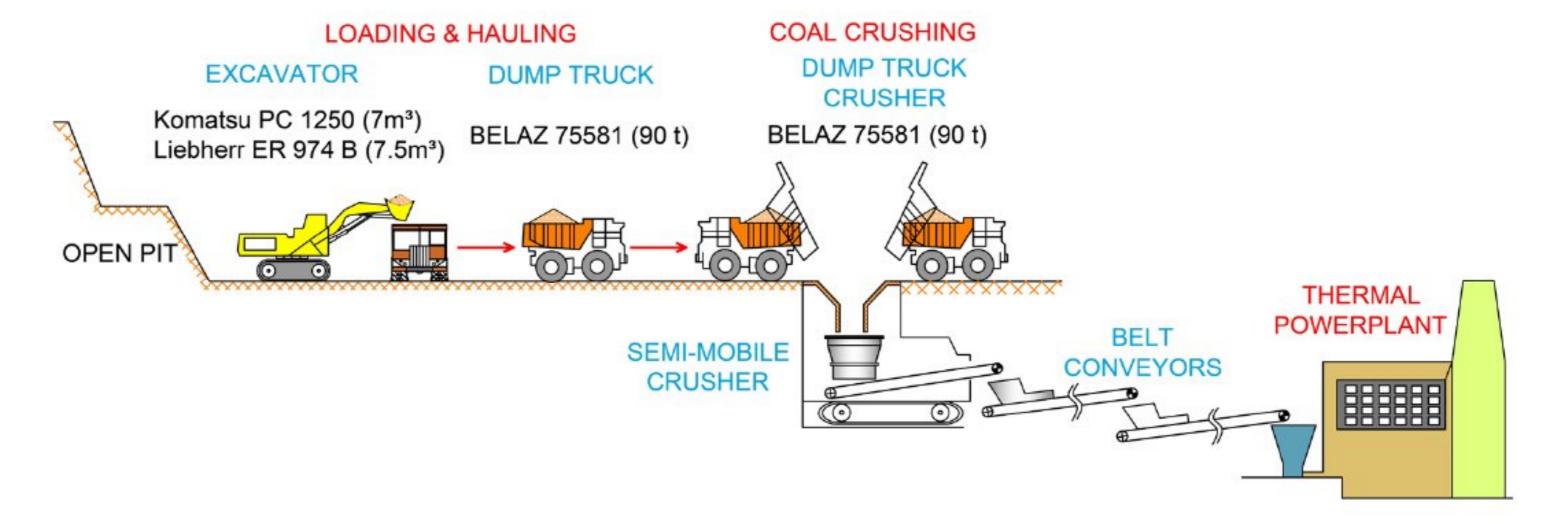


Figure 5. Current coal-mining technology at Ugljevik East 1.

As shown in Figure 6, the waste is currently transported by three types of dump trucks. This situation is not optimal because of the different characteristics of the trucks (payload capacities, speeds, loading times, size of working areas, etc.), which affect the productivity of the entire system. Dump truck standardization tends to play a key role in servicing and repair-cost reduction [50]. With all these factors being considered, the type of waste dump trucks was optimized in this research. Given the positive experience gained so far, as well as the fact that there are currently five Komatsu PC3000 excavators at Ugljevik East 1, the excavator type was not examined. The study focused only on the selection of the type of dump truck.

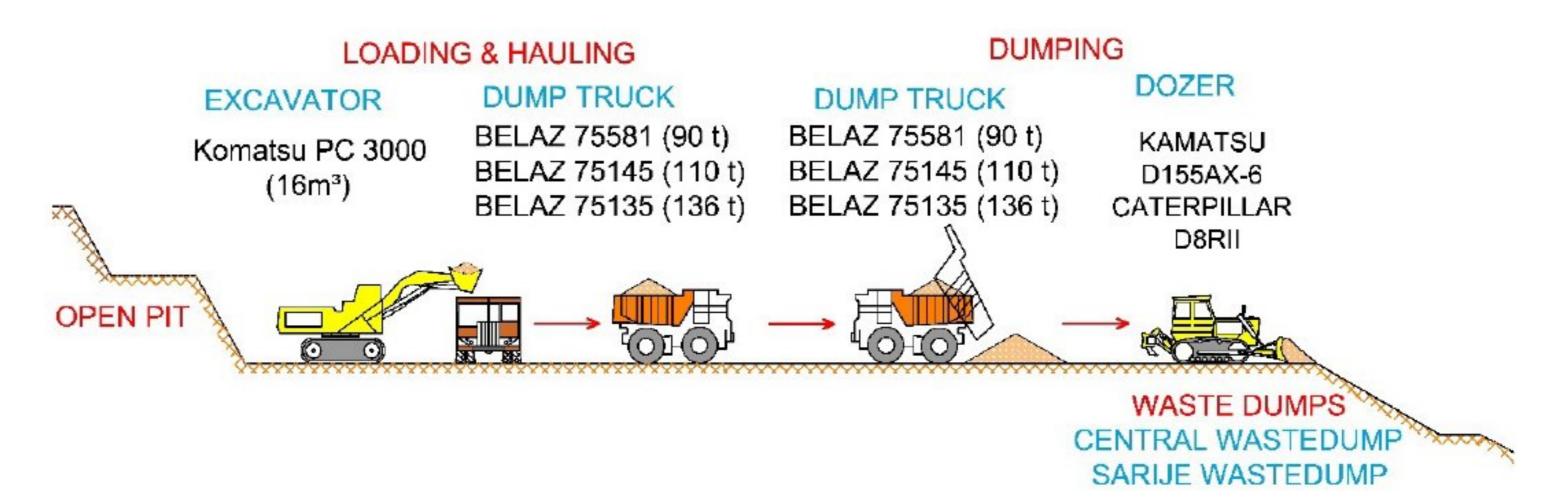


Figure 6. Current waste-mining technology at Ugljevik East 1.

4. Results and Discussion

Given past experience and the existing infrastructure with regard to dump truck maintenance, repair, and management, all the considered trucks are made by Belaz. Four alternative solutions, or four types of dump trucks, were examined to optimize equipment selection:

- Alternative 1 (A1): Belaz 75581 (payload capacity 90 t);
- Alternative 2 (A2): Belaz 75145 (110 t);
- Alternative 3 (A3): Belaz 75135 (136 t);
- Alternative 4 (A4): Belaz 7517 (160 t).

The range of payload capacity (90 t to 160 t) was evaluated with respect to the size of the mine, the properties of the coal deposit, and the required annual capacity of waste-rock loading and haulage (22.3×10^6 t/year). The main characteristics of the considered trucks are shown in Table 1.

Table 1. Main characteristics of the co	onsidered dump trucks.
---	------------------------

Alternative	Payload Capacity (t)	Gross Truck Weight (t)	Body Volume Heaped 2:1 (m ³)	Engine Power (kW)	Maximal Speed (km/h)	Truck Width (m)	Turning Radius (m)
A1	90	164	53.3	895	60	5.36	11
A2	110	210	67	1194	64	6.4	13
A3	136	243	80	1194	50	6.4	13
A4	160	294	96.5	1492	65.6	6.9	14

To arrive at the optimal solution, dump truck performance was analyzed against several criteria, including production performance, deposit and working-area conditions, capital cost, operating cost, organizational complexity, and road infrastructure. It should be noted that these criteria tend to be universal and applicable to many open-pit mines, albeit with some adjustment of the relationships between the individual criteria depending on the mining conditions. This was the approach followed in the assessment of the criteria and their effect in accordance with the specific conditions at Ugljevik East 1. The criteria that influenced the optimization of the dump truck type are briefly described below.

Production performance relates to the ability of each of the examined dump truck types to achieve the given annual waste haulage capacity. Talpac–3D software 3.8 [51] was used to simulate the operation of the PC3000 excavator with each of the four dump truck types, providing data on production per operating hour and the number of needed trucks. The results of the simulation showed that the production objectives can be achieved with each of the four dump truck types, but the number of needed trucks varied depending on truck productivity (Table 2).

-	Alternative	Payload Capacity (t)	Engine Power (kW)	Production per Operating Hour (t/h)	Number of Needed Trucks
82	A1	90	895	137	29
	A2	110	1194	151	27
	A3	136	1194	172	25
	A4	160	1492	244	19

Table 2. Productivity and number of needed dump trucks.

Road infrastructure is a factor that influences, to a large extent, the selection of a suitable dump truck type and size. The road infrastructure and dump truck type need to be compatible in order to improve productivity and minimize production risks [52]. Dump trucks whose payload capacity is higher and whose size is consequently larger will require wider roads and larger turning radii, as well as a higher load-bearing capacity of the road. Such roads are more expensive due to the higher quality and larger quantity of materials, higher maintenance spending, and the greater number of auxiliary equipment units required. This analysis is based on the cost of constructing one meter of road, which is governed by payload capacity (affecting the load bearing capacity of the road) and the width of the truck (i.e., the width of the road). Table 3 shows the results of the road infrastructure analysis relative to dump truck type.

Table 3. Cost of constructing one meter of road length depending on dump truck type.

Alternative	Payload Capacity (t)	Truck Width (m)	Road Width (m)	Road Cost per 1 m of Length (€/m′)
A1	90	5.36	16.1	242
A2	110	6.4	19.2	288
A3	136	6.4	19.2	288
A4	160	6.9	20.7	311

Organizational complexity grows significantly as the number of units engaged in waste haulage increases. A large number of haulage units have an adverse effect on work organization given that equipment productivity may be impaired by bottlenecks, delays, and additional losses during maneuvering at loading and unloading points. A complex organization of operations requires considerable logistical support and encumbers both maintenance and data and cost management [53]. Given that the organizational complexity increases with the number of dump trucks, this criterion favors larger dump trucks. However, a greater number of smaller dump trucks increase flexibility, which is especially important where scheduling adjustments are nee, or where the application of selective mining techniques is necessary (along structurally complex zones with a limited working area).

Deposit and working-area conditions, such as the type, depth, angle, and engineering geology characteristics of the deposit, have a significant effect on the selection of the mining equipment types and sizes. Even though the focus of this research was on the selection of the optimal dump truck for waste, the production conditions are largely determined by the structure of the coal seams. In this regard, it should be noted that the geological structure of the Ugljevik East 1 coal deposit is largely determined by the presence of numerous faults (Figure 4) and the consequent high complexity (steep seam, extensive layering, loss of geological continuity). This kind of structure impedes mining from slope-stability and bearing-capacity perspectives and requires selective excavation. Such excavation of coal and overburden along zones of often small size due to the presence of faults favors small-size equipment, whereas the need to excavate large amounts of waste (high overburden coefficient) gives preference to high-capacity equipment [54].

Operating cost has a major effect on the profitability, sustainability, and efficiency of mining operations. It includes expenses associated with labor and equipment operation and maintenance. They are incurred throughout the life cycle of the equipment and largely depend on the equipment size, number of units in operation, extent of use, and quality of maintenance. In the present case study, the operating cost estimate was based on past experience from Ugljevik East 1 and equipment manufacturer's assessments [55].

Table 4 shows the labor cost by dump truck type and number. Based on data obtained from the mine, the estimated gross labor cost of a single truck driver is EUR 2000 per month. The labor costs in Table 4 favor larger dump trucks because they are more productive (i.e., fewer dump trucks and fewer drivers needed).

Alternative	Payload Capacity (t)	Number of Needed Trucks	Number of Needed Drivers	Labor Cost per Year (EUR/year)	
A1	90	29	145	3,480,000	
A2	110	27	135	3,240,000	
A3	136	25	125	3,000,000	
A4	160	19	95	2,280,000	

Table 4. Labor costs by type of dump truck.

The cost of materials is defined based on parameters such as engine power, fuel, lubricants, and tires. They were calculated per ton of waste and then multiplied by the total planned annual capacity for waste (23×10^6 t) to obtain the total annual cost of materials. Table 5 shows the total cost of materials by type of dump truck.

Alternative	Payload Capacity (t)	Engine Power (kW)	Fuel (EUR/t)	Lube (EUR/t)	Tires (EUR/t)	Total (EUR/t)	Total per Year (EUR/Year)
A1	90	895	0.520	0.026	0.016	0.562	12,917,000
A2	110	1194	0.661	0.033	0.020	0.714	16,420,000
A3	136	1194	0.580	0.029	0.017	0.627	14,415,000
A4	160	1492	0.511	0.026	0.015	0.552	12,698,000

Table 5. Cost of materials by type of dump truck.

Capital cost refers to the procurement of equipment and is a very important factor of the planning process. The objective is to achieve a balance between investment in and productivity of mining equipment. Large expenditures, such as for the purchasing of large dump trucks with a high payload capacity, often require unfavorable bank loans and have an adverse effect on the economics of a project. On the other hand, the purchase price of smaller dump trucks will be lower but so will the capacity. In addition, a larger number of units will be required. As a result, smaller dump trucks, with a lower payload capacity, can often generate a higher capital cost. The optimization of financial performance depends to a large extent on efficient capital cost management coupled with the achievement of an appropriate level of equipment productivity and reliability. Capital cost estimates are generally based on the equipment buyer's requirements and market research [56]. The following parameters were analyzed in this regard: dump truck payload capacity, unit cost, and the required number of dump trucks. Table 6 shows the total capital cost by the type of dump truck.

As mentioned above, the range of payload capacity (from 90 t to 160 t) was consistent with the size of the open-pit mine, the properties of the coal deposit, and annual requirements relating to waste loading and haulage. The decision to consider dump trucks made by Belaz was justifiable according to past experience and the existing infrastructure for vehicle maintenance, repair, and management.

Alternative	Payload Capacity (t)	Purchase Price per Unit (EUR)	Number of Needed Trucks	Total Truck Capital Cost (EUR)
A1	90	1,270,000	29	36,830,000
A2	110	1,400,000	27	37,800,000
A3	136	1,600,000	25	40,000,000
A4	160	1,770,000	19	33,630,000

Table 6. Capital cost of dump truck procurement.

The optimal solution in the present case was based on analyses of the performance of the excavator–truck system against the following criteria:

Production performance;

Road infrastructure (K1);

Organizational complexity (K2);

Deposit and working-area conditions (K3);

Operating cost (K4);

Capital cost (K5).

The production performance criterion was analyzed in order to determine whether each of the dump truck types could be used to haul waste. This analysis, completed by means of Talpac software [51], showed that in technical terms, all the considered types would be capable of handling the given volume of waste. After production performance was assessed for each dump truck type, optimization proceeded with analyses of the other five criteria.

The conditions prevailing at Ugljevik East 1 needed to be defined in order to assess the other criteria. These criteria would not affect each other equally at another open-pit mine. In effect, the conditions and their impact are individual features of each mine.

The fuzzy optimization methodology described above was followed using the identified criteria and alternatives. The calculations were made applying the specially developed software FUZZY-GWCS [43,44]. The inputs were numerical values of linguistic variables, represented by triangular fuzzy numbers. Table 7 shows the values of the criteria matrices and the calculated values of their weight priority vectors.

Table 7.	Analysis	of criteria.

Criterion		K1			K2			К3			K4			K5			es of Wo	
K1	1	1	1	1	2	3	2	3	4	4	5	6	5	6	7	0.215	0.348	0.550
K2	0.33	0.50	1	1	1	1	1	2	3	4	5	6	5	6	7	0.187	0.297	0.472
K3	0.25	0.33	0.50	0.33	0.50	1	1	1	1	3	4	5	4	5	6	0.142	0.222	0.354
K4	0.17	0.20	0.25	0.17	0.20	0.25	0.20	0.25	0.33	1	1	1	2	3	4	0.059	0.095	0.153
K5	0.14	0.17	0.20	0.14	0.17	0.20	0.17	0.20	0.25	0.25	0.33	0.50	1	1	1	0.028	0.038	0.056

Table 8 shows the evaluation of each alternative relative to each criterion. It also includes the values of weight priorities.

Following evaluation, the final values of all the alternatives were calculated in the form of triangular fuzzy numbers as were the final "weights" of the alternatives as non-fuzzy numbers and the optimization indices shown in Table 9. Based on the interpreted results, the largest "weight" was the "best" score. Alternative 4 (Belaz 7517 truck, payload capacity 160 t) was proposed as the best choice—the optimal haulage system. The runner up was Alternative 2, and the least favorable solution was Alternative 1.

Figure 7 shows the total integral value for a moderate, pessimistic, and optimistic expert's risk assessment and the weights of the alternatives relative to the optimization index. For an optimistic assessment ($\alpha = 1$) of the decision-maker, the weights of the alternatives vary over a very narrow range as compared to the pessimistic ($\alpha = 0$) and moderate ($\alpha = 0.5$) assessments. Based on the sensitivity analyses of all the alternatives, on

average, the differences in weight vary up to 1.03% for an optimization index of 0.5 and up to 5.64% for an optimization index of 0.

Table 8. Analysis of alternatives relative	to criteria.
---	--------------

Criterion		A1			A2			A3			A4			ues of We Coefficien	-
K1	5	920	2000	100100000000000000000000000000000000000	3-00000 - C-40	10mm (1 mm (20 877777		S-02460.000 00	J-200 1360-176		8-00000000000	22-25- 50-400-VPA	24 10000000	600160000000000000000
A1	1	1	1	0.25	0.33	0.50	0.25	0.33	0.50	0.17	0.20	0.25	0.057	0.081	0.130
A2	2	3	4	1	1	1	1	1	1	0.33	0.50	1	0.148	0.241	0.404
A3	2	3	4	1	1	1	1	1	1	0.33	0.50	1	0.148	0.241	0.404
A4	4	5	6	1	2	3	1	2	3	1	1	1	0.239	0.437	0.750
K2															
A1	1	1	1	2	3	4	4	5	6	7	8	9	0.342	0.494	0.711
A2	0.25	0.33	0.50	1	1	1	2	3	4	5	6	7	0.202	0.300	0.445
A3	0.17	0.20	0.25	0.25	0.33	0.50	1	1	1	3	4	5	0.108	0.161	0.240
A4	0.11	0.13	0.14	0.14	0.17	0.20	0.20	0.25	0.33	1	1	1	0.035	0.045	0.059
K3															
A1	1	1	1	0.20	0.25	0.33	0.17	0.20	0.25	0.13	0.14	0.17	0.037	0.048	0.064
A2	3	4	5	1	1	1	0.25	0.33	0.50	0.17	0.20	0.25	0.111	0.166	0.249
A3	4	5	6	2	3	4	1	1	1	0.20	0.25	0.33	0.181	0.277	0.418
A4	6	7	8	4	5	6	3	4	5	1	1	1	0.352	0.509	0.738
K4															
A1	1	1	1	0.14	0.17	0.20	0.20	0.25	0.33	1	2	3	0.061	0.108	0.180
A2	5	6	7	1	1	1	3	4	5	5	6	7	0.365	0.538	0.793
A3	3	4	5	0.20	0.25	0.33	1	1	1	3	4	5	0.188	0.293	0.449
A4	0.33	0.50	1	0.14	0.17	0.20	0.20	0.25	0.33	1	1	1	0.044	0.061	0.100
K5															
A1	1	1	1	0.33	0.50	1	0.20	0.25	0.33	3	4	5	0.127	0.200	0.329
A2	1	2	3	1	1	1	0.20	0.25	0.33	3	4	5	0.146	0.253	0.418
A3	3	4	5	3	4	5	1	1	1	4	5	6	0.309	0.488	0.762
A4	0.20	0.25	0.33	0.20	0.25	0.33	0.17	0.20	0.25	1	1	1	0.044	0.059	0.086

Table 9. Ranking and selection of the optimal approach.

	Fuzzy Number			Value of Weight	Final	Sensitivity Analysis				
	L	S	D	Priority Vector	Ranking	$\alpha = 0.0$	$\alpha = 0.5$	$\alpha = 1.0$		
A1	0.014	0.068	0.340	0.194	4	0.206	0.197	0.195		
A2	0.017	0.090	0.476	0.271	2	0.271	0.271	0.271		
A3	0.015	0.080	0.426	0.242	3	0.239	0.241	0.242		
A4	0.017	0.096	0.517	0.294	1	0.284	0.291	0.293		

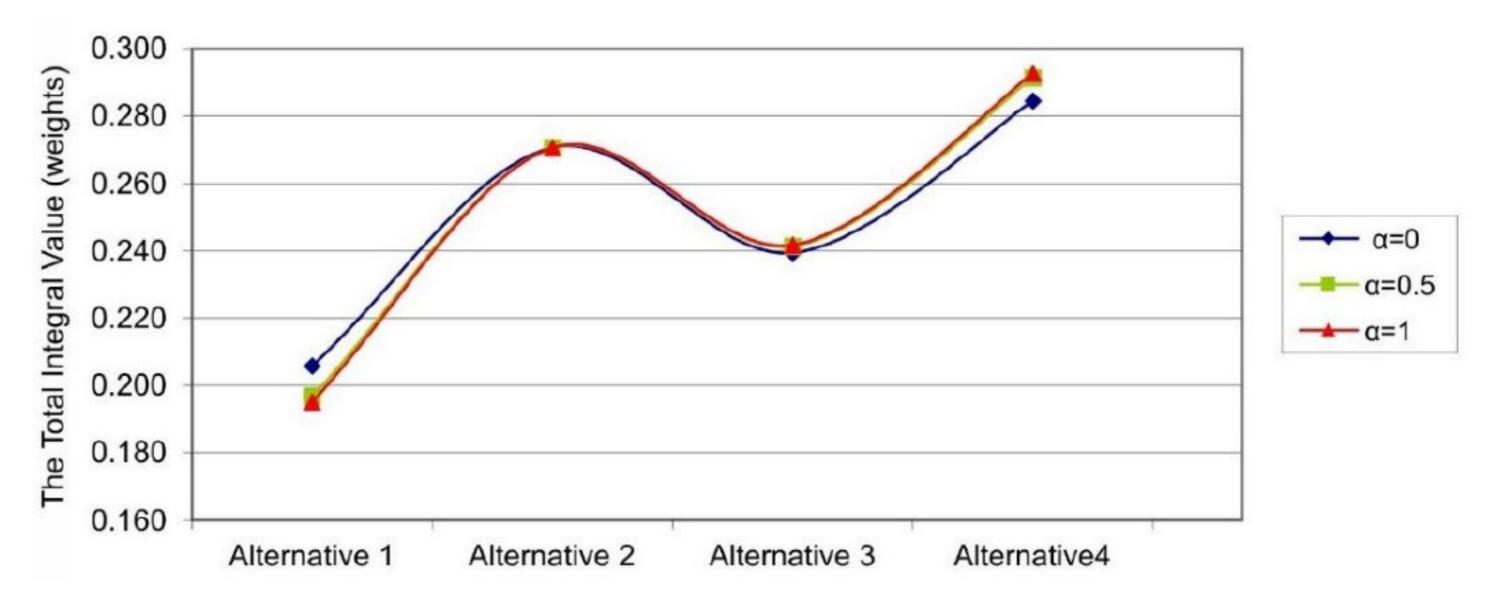


Figure 7. Total integral values of the moderate, pessimistic, and optimistic expert's risk assessments.

5. Conclusions

The selection of optimal equipment for a discontinuous haulage system is a complex task of mining engineering. Decision-making requires reliable knowledge about all the

required parameters of open-pit mining operations. This paper discusses all the criteria for selecting the optimal dump truck for a predefined type of excavator. The criteria used for the optimization model were based on the characteristics of the ore deposit, the work conditions, the road infrastructure, the operational complexity, and the operating and capital costs.

The FAHP method was used to create an integrated model capable of optimizing the selection of optimal equipment for a discontinuous haulage system. Modeling included defining of criteria of relevance to the loading and haulage operations, as well as options. This created the conditions for further calculations that provided alternatives and ultimately the optimal solution. The model combines multiple factors (criteria) that can be expressed numerically and factors that are descriptive, which are expressed by linguistic variables. FAHP is characteristic in that it solves problems in stages until the target is reached and is based on expert judgment and assessment of priorities.

After the choice of dump trucks for an excavator-truck system at an open-pit coal mine was optimized, Alternative A4 (Belaz 7517 truck, 160 t) was found to be optimal. The result indicated that future procurement should be focused on larger trucks for overburden haulage than for coal transportation.

The model was very efficient for dump truck selection for optimizing the excavator—truck system. It can be applied to many open-pit mines where the type of truck needs to be selected or where there is already an excavator—truck system in place that requires integrated insight into as many factors of influence as possible, which cannot all be expressed numerically for comparison purposes. In the presented case study, the model could be used to determine the optimal alternative for the renewal of an overburdened dump truck fleet or the unification of truck size.

The model has many advantages, but its application largely depends on the parameters associated with an open-pit mine. As such, continuous production monitoring and data collection are required and recommended. The presented study can be useful for defining the evaluation criteria for an existing open-pit mine or for selecting and optimizing excavator—truck systems in new mines with similar operating conditions.

The proposed model is universal in that it can be applied to all open-pit mines where an excavator–truck system is used, with some adjustments to the evaluation criteria being needed to reflect the specific case.

Contemporary conditions in the mining industry are characterized by a continuous decline in the quality of deposits (reduced mineral content, unfavorable structural characteristics of deposits, greater mining depths, etc.), progressively restrictive environmental and other administrative norms, and a turbulent sociopolitical environment. These changing business conditions necessitate ongoing research and the development of enhanced optimization methods. In this regard, future research should focus on the proper selection and assessment of influential criteria, which, with the help of advanced mathematical tools (optimization algorithms), are capable of determining the choice of an optimal solution from a set of considered alternatives.

Despite the similarities among many mining projects, the set of influential criteria is a unique characteristic of each location. This means that not only will different sets of criteria be relevant, but their impact will also vary depending on the nature of the problem, i.e., the characteristics of specific mining projects. For this reason, parameters related to mining production, which affect evaluation criteria, must be continuously collected, statistically processed, and systematically analyzed. Based on the gathered information, a database needs to be formed to assist in selecting relevant parameters and in accurately assessing their values. Optimization of a technological process should be re-executed as needed based on changes in the values of influential parameters. The presented mathematical model must be continuously improved to be robust enough to encompass all influential parameters and thereby ensure the generation of optimal solutions.

The presented interdisciplinary approach that connects surface mining (specifically mining mechanization) with fuzzy optimization contributes to the sustainable and improved handling of optimal equipment selection in mine management.

Author Contributions: Conceptualization, M.Č., D.S. and D.B.; methodology, D.B. and S.B.; software, M.Č.; validation, M.Č. and D.B.; formal analysis, D.S. and A.M.; investigation, M.Č., D.T. and A.M.; resources, M.Č., D.T. and A.M.; data curation, D.T. and M.B.; writing—original draft preparation, M.Č.; writing—review and editing, D.B., D.S. and S.B.; visualization, M.Č., D.S. and M.B.; supervision, D.B. All authors have read and agreed to the published version of the manuscript.

Funding: This research received no external funding.

Institutional Review Board Statement: Not applicable.

Informed Consent Statement: Not applicable.

Data Availability Statement: Data are contained within the article.

Acknowledgments: The authors express their gratitude to the Ministry of Science, Technological Development and Innovation of the Republic of Serbia, for supporting scientific research, which is essential for the advancement of a knowledge-based society.

Conflicts of Interest: The authors declare no conflicts of interest. The funders had no role in the design of the study; in the collection, analyses, or interpretation of data; in the writing of the manuscript; or in the decision to publish the results.

References

- 1. Ericsson, M.; Löf, O. Mining's contribution to national economies between 1996 and 2016. *Miner. Econ.* **2019**, 32, 223–250. [CrossRef]
- 2. Walser, G. Economic Impact of World Mining (IAEA-CSP—10/P); International Atomic Energy Agency (IAEA): Wien, Austria, 2002.
- 3. Kalisz, S.; Kibort, K.; Mioduska, J.; Lieder, M.; Małachowska, A. Waste management in the mining industry of metals ores, coal, oil and natural gas—A review. *J. Environ. Manag.* **2022**, 304, 114239. [CrossRef] [PubMed]
- 4. Mateus, A.; Luis, M. Challenges and opportunities for a successful mining industry in the future. *Bol. Geol. Min.* **2019**, 130, 99–121. [CrossRef]
- 5. Tabelin, C.B.; Dallas, J.A.; Casanova, S.; Pelech, T.M.; Bournival, G.; Saydam, S.; Canbulat, I. Towards a low-carbon society: A review of lithium resource availability, challenges and innovations in mining, extraction and recycling, and future perspectives. *Miner. Eng.* **2021**, *163*, 106743. [CrossRef]
- 6. Phengsaart, T.; Srichonphaisan, P.; Kertbundit, C.; Soonthornwiphat, N.; Sinthugoot, S.; Phumkokrux, N.; Juntarasakul, O.; Maneeintr, K.; Numprasanthai, A.; Park, I.; et al. Conventional and recent advances in gravity separation technologies for coal cleaning: A systematic and critical review. *Heliyon* **2023**, *9*, e13083. [CrossRef]
- 7. Julapong, P.; Numprasanthai, A.; Tangwattananukul, L.; Juntarasakul, O.; Srichonphaisarn, P.; Aikawa, K.; Park, I.; Ito, M.; Tabelin, C.B.; Phengsaart, T. Rare Earth Elements Recovery from Primary and Secondary Resources Using Flotation: A Systematic Review. *Appl. Sci.* 2023, 13, 8364. [CrossRef]
- 8. Tabelin, C.B.; Park, I.; Phengsaart, T.; Jeon, S.; Villacorte-Tabelin, M.; Alonzo, D.; Yoo, K.; Ito, M.; Hiroyoshi, N. Copper and critical metals production from porphyry ores and E-wastes: A review of resource availability, processing/recycling challenges, socio-environmental aspects, and sustainability issues. *Resour. Conserv. Recycl.* **2021**, *170*, 105610. [CrossRef]
- 9. Farkaš, B.; Hrastov, A. Multi-Criteria Analysis for the Selection of the Optimal Mining Design Solution—A Case Study on Quarry "Tambura". Energies 2021, 14, 3200. [CrossRef]
- 10. Ooriad, A.F.; Yari, M.; Bagherpour, R.; Khoshouei, M. The development of a novel Model for Mining Method Selection in a Fuzzy Environment; Case study: Tazareh Coal Mine, Semnan Province, Iran. Min. Geol. Pet. Eng. Bull. 2018, 33, 45–53. [CrossRef]
- 11. Bajić, S.; Bajić, D.; Gluščević, B.; Vakanjac, V.R. Application of Fuzzy Analytic Hierarchy Process to Underground Mining Method Selection. *Symmetry* **2020**, *12*, 192. [CrossRef]
- 12. Bazzazi, A.A.; Osanloo, M.; Karimi, B. A new fuzzy multi criteria decision making model for open pit mines equipment selection. Asia-Pac. J. Oper. Res. 2011, 28, 279–300. [CrossRef]
- 13. Bascetin, A.; Kesimal, A. The study of a fuzzy set theory for the selection of an optimum coal transportation system from pit to the power plant. *Int. J. Surf. Min. Reclam. Environ.* **1999**, 13, 97–101. [CrossRef]
- 14. Bascetin, A. Technical note, An application of the analytic hierarchy process in equipment selection at Orhaneli open pit coal mine. *Min. Technol. Trans. Inst. Min. Metall.* **2004**, 113, 3. [CrossRef]
- 15. Komljenovic, D.; Kecojevic, V. Multi-attribute selection method for materials handling equipment. *Int. J. Ind. Syst. Eng.* **2009**, 4, 151–173. [CrossRef]

16. Bazzazi, A.A.; Osanloo, M.; Karimi, B. Optimal open pit mining equipment selection using fuzzy multiple attribute decision making approach. *Arch. Min. Sci.* **2009**, *54*, 301–320.

- 17. Urošević, K.; Gligorić, Z.; Miljanović, I.; Beljić, Č.; Gligorić, M. Novel Methods in Multiple Criteria Decision-Making Process (MCRAT and RAPS)—Application in the Mining Industry. *Mathematics* **2021**, *9*, 1980. [CrossRef]
- 18. Namin, F.S.; Ghasemzadeh, H.; Aghajari, A.M. A comprehensive approach to selecting mine transportation system using AHP and FUZZY-TOPSIS. *Decis. Mak. Anal.* **2023**, *1*, 23–39. [CrossRef]
- 19. Zhang, Y.; Zhao, Z.; Bi, L.; Wang, L.; Gu, Q. Determination of Truck–Shovel Configuration of Open-Pit Mine: A Simulation Method Based on Mathematical Model. *Sustainability* **2022**, *14*, 12338. [CrossRef]
- 20. Dindarloo, S.R.; Osanloo, M.; Frimpong, S. A stochastic simulation framework for truck and shovel selection and sizing in open pit mines. *J. South. Afr. Inst. Min. Metall.* **2015**, 115, 209–219. [CrossRef]
- 21. Wulandari, V.S.; Herdyanti, M.K.; Hartami, P.N. Technical analysis of shovel working time towards inter-burden production achievement in open-pit coal mine. *IOP Conf. Ser. Earth Environ. Sci.* 2021, 882, 012055. [CrossRef]
- 22. Dey, S.; Mandal, S.K.; Bhar, C. Application of MR and ANN in the prediction of the shovel cycle time, thereby improving the performance of the shovel-dumper operation—A case study. *J. South. Afr. Inst. Min. Metall.* **2022**, 122, 597–606. [CrossRef]
- 23. Manyele, S. Investigation of Excavator Performance Factors in an Open-Pit Mine Using Loading Cycle Time. *Engineering* **2017**, 9, 599–624. [CrossRef]
- Guo, C.; Wu, J.; Feng, Y.; Wang, X.; Wang, Y. Mining Electric Shovel Working Device Configuration Synthesis and Performance Analysis. Actuators 2023, 12, 317. [CrossRef]
- 25. Seervi, V.; Singh, N.; Kishore, N.; Verma, R. Breakdown and Productivity Prediction of Dragline using Machine Learning Algorithms. J. Mines Met. Fuels 2023, 70, 476–483. [CrossRef]
- Zhang, Y.D.; Yang, Y.H.; Li, K.M. System simulation for dragline selection in open cast mines. In Proceedings of the Application of Computers and Operations Research in the Mineral Industries, Cape Town, South Africa, 14–16 May 2003; South African Institute of Mining and Metallurgy: Johannesburg, South Africa, 2003; pp. 79–82. Available online: https://www.saimm.co.za/Conferences/Apcom2003/079-Zhang.pdf (accessed on 1 January 2024).
- 27. Zhou, W.; Cai, Q.; Chen, S. Study on Dragline-Bulldozer Operation with Variations in Coal Seam Thickness. *J. China Univ. Min. Technol.* **2007**, 17, 464–466. [CrossRef]
- 28. Mei, X.R. Equipment Selection Optimization System of Draglines and it's Applications in Opencast Coalmine in China. *Adv. Mater. Res.* **2011**, 201, 1253–1257. [CrossRef]
- 29. Seervi, V.; Kishore, N.; Verma, A.K. Critical Analysis of Tandem Dragline Performance in Open Cast Coal Miness—A Case Study. J. Inst. Eng. Ser. D 2023, 104, 391–402. [CrossRef]
- 30. Mohtasham, M.; Mirzaei-Nasirabad, H.; Alizadeh, B. Optimization of truck-shovel allocation in open-pit mines under uncertainty: A chance-constrained goal programming approach. *Min. Technol.* **2021**, 130, 81–100. [CrossRef]
- 31. Krzyzanowska, J. The impact of mixed fleet hauling on mining operations at Venetia mine. J. South. Afr. Inst. Min. Metall. 2007, 107, 215–224.
- 32. Kirmanli, C.; Ercelebi, S.G. An expert system for hydraulic excavator and truck selection in surface mining. *J. South. Afr. Inst. Min. Metall.* **2009**, 109, 727–738.
- 33. Bodziony, P.; Kasztelewicz, Z.; Sawicki, P. The problem of multiple criteria selection of the surface mining haul trucks. *Arch. Min. Sci.* **2016**, *61*, 223–243. [CrossRef]
- 34. Rakhmangulov, A.; Burmistrov, K.; Osintsev, N. Multi-Criteria System's Design Methodology for Selecting Open Pits Dump Trucks. Sustainability 2024, 16, 863. [CrossRef]
- 35. Mohtasham, M.; Mirzaei-Nasirabad, H.; Askari-Nasab, H.; Alizadeh, B. Multi-stage optimization framework for the real-time truck decision problem in open-pit mines: A case study on Sungun copper mine. *Int. J. Min. Reclam. Environ.* **2022**, *36*, 461–491. [CrossRef]
- 36. Choi, Y.; Park, H.D.; Sunwoo, C.; Clarke, K.C. Multi-criteria evaluation and least-cost path analysis for optimal haulage routing of dump trucks in large scale open-pit mines. *Int. J. Geogr. Inf. Sci.* 2009, 23, 1541–1567. [CrossRef]
- 37. Choi, Y.S.; Park, H.D.; Sunwoo, C. Multi-Criteria Evaluation and Least Cost Path Analysis for Optimal Haulage Routing in Open-Pit Mines; Seoul National University: Seoul, Republic of Korea, 2015.
- 38. Rahimdel, M.J.; Bagherpour, R. Haulage system selection for open pit mines using fuzzy MCDM and the view on energy saving. Neural Comput. Appl. 2018, 29, 187–199. [CrossRef]
- 39. Ercelebi, S.G.; Bascetin, A. Optimization of shovel-truck system for surface mining. J. South. Afr. Inst. Min. Metall. 2009, 109, 433–439.
- 40. Xu, H.; Liu, F.; Liao, J.; Liu, T. Research on Selection and Matching of Truck-Shovel in Oversized Open-Pit Mines. *Appl. Sci.* **2023**, 13, 3851. [CrossRef]
- 41. Chang, D.-Y. Applications of the extent analysis method on fuzzy AHP. Eur. J. Oper. Res. 1996, 95, 649–655. [CrossRef]
- 42. Deng, H. Multicriteria analysis with fuzzy pair-wise comparison. *Int. J. Approx. Reason.* **1999**, 21, 215–231. [CrossRef]
- 43. Bajić, D. Fuzzy Optimization in the Hydrodynamic Analysis for the Purposes of Groundwater Control System Design. Ph.D. Thesis, University of Belgrade, Faculty of Mining and Geology, Beograd, Serbia, 2016; 296p.
- 44. Bajić, D.; Polomčić, D.; Ratković, J. Multi-criteria decision analysis for the purposes of groundwater control system design. *Water Resour. Manag.* **2017**, 31, 4759–4784. [CrossRef]

- 45. Saaty, T.L. How to make a decision: The analytic hierarchy process. Eur. J. Oper. Res. 1990, 48, 9–26. [CrossRef]
- 46. Tolga, E.; Demircan, M.; Kahraman, C. Operating system selection using fuzzy replacement analysis and analytic hierarchy process. *Int. J. Prod. Econ.* **2005**, *97*, 89–117. [CrossRef]
- 47. Chang, D.Y. Extent analysis and synthetic decision. In *Optimization Techniques and Applications*; World Scientific: Singapore, 1992; Volume 1, 352p.
- 48. Liou, T.S.; Wang, M.J.J. Ranking fuzzy numbers with integral value. Fuzzy Sets Syst. 1992, 50, 247–256. [CrossRef]
- 49. Kwang, H.C.; Lee, H.J. A method for ranking fuzzy numbers and its application to decision making. *IEEE Trans. Fuzzy Syst.* **1999**, 7, 677–685. [CrossRef]
- 50. Dziubak, T.; Wysocki, T.; Dziubak, S. Selection of vehicles for fleet of transport company on the basis of observation of their operational reliability. *Eksploat. Niezawodn.—Maint. Reliab.* **2021**, 23, 184–194. [CrossRef]
- 51. Talpac-3D, RPM Global, 2023. Available online: https://rpmglobal.com/product/talpac-3d/ (accessed on 15 January 2024).
- 52. Thompson, R. Mine Haul Road Design and Management Best Practices for Safe and Cost-Efficient Truck Haulage. In Proceedings of the Society for Mining, Metallurgy and Exploration Annual Meeting & Exhibit, Phoenix, AZ, USA, 28 February–3 March 2010; Society for Mining, Metallurgy and Exploration (SME): Littleton, CO, USA, 2010; pp. 1–10.
- 53. Alarie, S.; Gamache, M. Overview of Solution Strategies Used in Truck Dispatching Systems for Open Pit Mines. *Int. J. Surf. Min. Reclam. Environ.* **2002**, *16*, 59–76. [CrossRef]
- 54. Aykul, H.; Yalcın, E.; Ediz, I.G.; Dixon-Hardy, D.W.; Akcakoca, H. Equipment selection for high selective excavation surface coal mining. J. South. Afr. Inst. Min. Metall. 2007, 107, 195–210.
- 55. Belaz Tehnical Characteristics of Mining Dump Trucks, 2024. Available online: https://belaz.by/en/products/products-belaz/dumpers/ (accessed on 15 January 2024).
- 56. Lizotte, Y. Economic and Technical Relations Between Open Pit Design and Equipment Selection. *Mine Plan. Equip. Sel.* **1988**, 98, 3–13.

Disclaimer/Publisher's Note: The statements, opinions and data contained in all publications are solely those of the individual author(s) and contributor(s) and not of MDPI and/or the editor(s). MDPI and/or the editor(s) disclaim responsibility for any injury to people or property resulting from any ideas, methods, instructions or products referred to in the content.